# AQUABOX Systems

THE ULTIMATE SOLUTION TO COLD WATER BOOSTING

# SLIMLINE Series

SLIM RANGE







# SLIMLINE Series

SLIM RANGE





# **FEATURED HIGHLIGHTS**

- The narrow design for space-restricted-applications
- Hassle free "Plug n' Play" installation.
- Constant pressure and flow.
- **WRAS Approved potable water Tank**, that is non-corrosive, robust, and designed with built-in strengthening ribs.
- **Dry run protection** Controller with pressure gauge.
- Certified drinking water approval
- Shut-off valve as standard.
- CE Approved components and Eco-friendly materials.
- Aquabox Systems 2 Year limited warranty.





The All NEW Aquabox Systems - Slimline Series for all your Domestic and Commercial clean water applications.

It's sleek slender compact system designed for storing clean and potable water with reliable constant pressure.

The Aquabox Systems - Slimline Series makes plumbing easy, hassle free, creating more space and less noise for greater comfort.

# ESPA Acuaria 07S 3 M

The Acuaria 07S 3 M from Espa comes as a submersible multistage pump

Applications: Pumping of clean water for domestic, industrial, agricultural and gardening purposes.

### **Motor**

Asynchronous 2 poles. IP68 protection. Class Finsulation. Continuous operation. Water cooled motor. Single phase motor with built-in thermal protection.

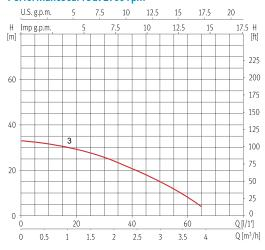
# **Aquabox Systems Controller**

The Aquabox Systems Controller starts the pump at the minimum water request and protects against dry running.

Inspection-able and integrated check valve, integrated pressure gauge, smart auto-reset and anti-seize function are standard.

Compact, adjustable, smart.

# Performance curve at 2900 rpm



# **Additional Accessories**

Tank insulation jackets Tank accoustic mats 8lt In/Out pressure tanks

#### ORDERING INFORMATION

Model	Capacity Ltr	m³/h (min)	m³/h (max)	Head (Qmin)	Head (Qmax)	Bar	kW	НР	Volt	Phase
Horizontal Slimline										
12559	270	0.6	3.9	33	4	3	0.37	0.5	220-240	1
Cylindrical Slimline (Fixed)										
14018	300	0.6	3.9	33	4	3	0.37	0.5	220-240	1
Cylindrical Slimline (Removable) *Pump kit only										
14019	300	0.6	3.9	33	4	3	0.37	0.5	220-240	1


Cylindrical Slimline - Tank only 14015

# **SLIMLINE Series Tanks**

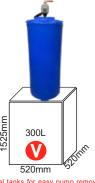
The Slimline Series Tanks are manufactured from medium density recyclable polyethylene for endurance and strength.

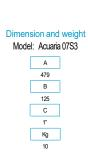
They are compact and strong.

The Tanks lightweight and stable design makes for easy transportation and installation.











Note: Please allow 500mm clearance for Horizontal tanks and 750mm clearance for Vertical tanks for easy pump removal.